



Model #	
PROJECT:	
NOTES:	
DATE:	
Prepared by:	

RETRO-FIT GAS STATION LIGHT

PRODUCT FEATURES:

- ✤ LUMILEDS LED, high luminous efficiency and long working life.
- High efficiency LED Driver, wide range input voltage AC120-277V;
- $\clubsuit\,$ Forged alloy design, better cooling, light quality, LED Tj $<85^\circ\!\mathrm{C}$
- Optical design, greatly improved the light utilization and evenness

Additional Information:

- o Power: 120W
- o Input: AC 120-277V
- CCT: 5000K
- o Output: 14820 LM
- o Light Source: LUMILEDS
- o Driver: SOSEN

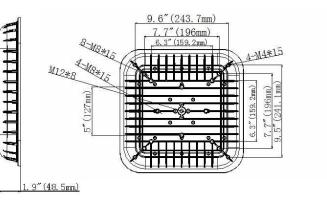
Structure Features:

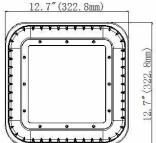
- o Shell Material: Alloy/PC
- o Color: White
- o Weight: 7.7 lbs.



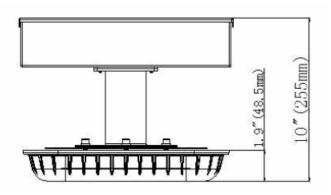
PRODUCT APPLICATIONS:

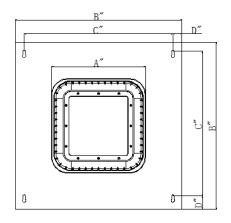
1000LED Gas Station Lighting Series is widely used in outdoor lighting. Excellent for gas stations, truck stops and travel centers.





120W







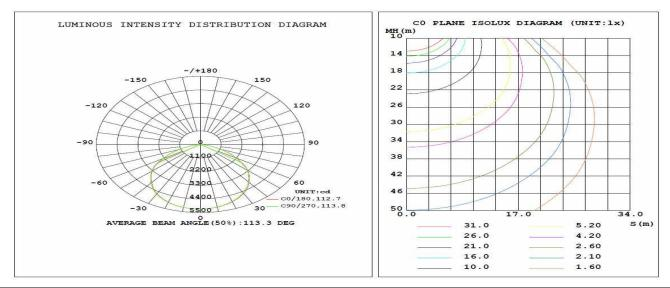


RETRO-FIT GAS STATION LIGHT

TECHNICAL PARAMETERS:

Туре	1L-GSL15W27-XXK				
Power	120W	Lighting Angle	115°		
Input Voltage	AC120-277V	Luminous Efficiency	125LM/W		
Frequency Range	50/60Hz	Working Life	>50000 hrs		
Power Factor	>98%	Working Temperature	-30 - +45℃		
Luminous Flux	14820 Lm	Storage Temperature	-40 -+80°C		
Color Temperature	5000K/5700K	Protection Level	Wet Location/IP65		
CRI	Ra>80	LED Chip Brand	Philips Lumileds		

LIGHT DISTRIBUTION:



Mounting	Dim. "A"	Dim. "B"	Dim. "C"	Dim. "D"	Weight (lbs)
B1	12.8" (325mm)	20.0" (559mm)	17.6" (387mm)	2.2" (48mm)	14.00
B2	12.8" (325mm)	22.5" (572mm)	20.1" (510mm)	1.2" (31mm)	14.55
B3	12.8" (325mm)	20.6" (523mm)	18.3" (464mm)	1.2" (30mm)	13.20
B4	12.8" (325mm)	19.5" (495mm)	15.5" (394mm)	2.0" (51mm)	12.20
B5	12.8" (325mm)	21.6" (549mm)	19.2" (487mm)	1.2" (31mm)	13.70



120W


RETRO-FIT GAS STATION LIGHT

ORDERING INFORMATION:

EXAMPLE: 1L-<u>GSK 12W 27-50K-A</u>

GSK	12W	50W	27	B1
Product	Power	Color Temp	Voltage	MOUNT
GSK Retro-fit Kit Gas Station Light	45W (45W) 75W (75W) 10W (100W) 12W (120W)	30K(3000K) 40K (4000K) 50K (5000K) 57K (5700K) ± 500K	27 AC120-277V	 B1 Elsco Franciscan Upgrade Kit -For Nominal 23.8" X 23.8" (603MM X 603MM) Shoebox Luminaires B2 LSI Dakota or Master Upgrade Kit -For Nominal 23" X 23" (584MM X 584MM) Shoebox Luminaires B3 Whiteway Riviera or Rig-A-Lite Upgrade Kit -For Nominal 21" X 21" (533MM X 533MM) Shoebox Luminaires B4 Elsco Merrit Upgrade Kit -For Nominal 20" X 20" (508MM X 508MM) Shoebox Luminaires B5 Jet Philips Upgrade Kit -For Nominal 22" X 22" (559MM X 559MM) Shoebox Luminaires A -Embedded Installation with Driver Box

PRODUCT CERTIFICATIONS:







Email: info@1000LED.com **1000LED INC.** Website: www.1000LED.com Toll-free: (877) 340-1700