



GAS STATION LIGHT

PRODUCT FEATURES:

- LUMILEDS LED, high luminous efficiency and long working life.
- High efficiency LED Driver, wide range input voltage AC120-277V;
- $\clubsuit\,$ Die-cast alloy design, better cooling, light quality, LED Tj $<85\,^\circ\!\mathrm{C}$
- Optical design, greatly improved the light utilization and evenness

Model #	
PROJECT:	
NOTES:	
DATE:	
Prepared by:	

Additional Information:

- o Power: 150W
- o Input: AC 120-277V
- o CCT: 5000K
- o Output: 17800 LM
- o Light Source: LUMILEDS
- o Driver: SOSEN

Structure Features:

o Shell Material: Alloy/PC

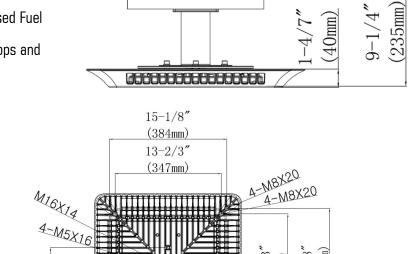
150W

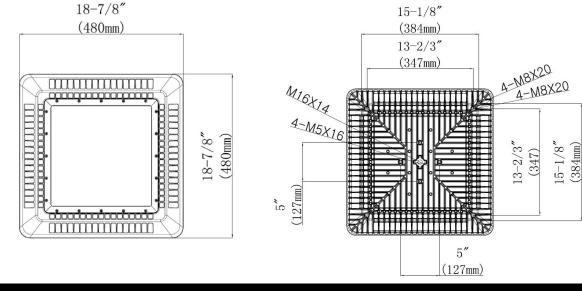
- o Color: White
- o Weight: 19.4 lbs.



PRODUCT APPLICATIONS:

1000LED Gas Station Lighting Series can be widely used Fuel Pump Canopy Luminaires for Travel Centers, Truck Stops and Service Stations







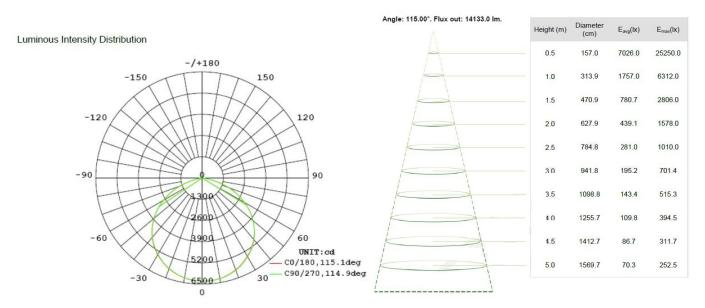
150W

GAS STATION LIGHT

TECHNICAL PARAMETERS:

Туре	1L-GSL15W27-XXK					
Power	150W	Lighting Angle	115°			
Input Voltage	AC120-277V	Luminous Efficiency	115LM/W			
Frequency Range	>47/63Hz	Working Life	>50000 hrs			
Power Factor	>98%	Working Temperature	-30 - +50℃			
Luminous Flux	17800 Lm	Storage Temperature	-40 -+80°C			
Color Temperature	4000K/5000K/6000K	Protection Level	Wet Location/IP65			
CRI	Ra>80	LED Chip Brand	Philips Lumileds			

LIGHT DISTRIBUTION:





150W

GAS STATION LIGHT

ORDERING INFORMATION:

EXAMPLE: 1L-<u>GSL 15W 27-XXK</u>

1L	GSL	15W	27	50K	W	М
Company	Product	Power	Voltage	ColorTemp	Finish	Control
1000LED	GSL Gas Station Light	12W(120W) 15W(150W) 20W(200W)	27 AC120-277V 48 AC200-480V	40K (4000K) 50K (5000K) 57K (5700K) ± 500K	D White	M Motion Sensor (not available)

PRODUCT CERTIFICATIONS:







Email: info@1000LED.com **1000LED INC.** Website: www.1000LED.com Toll-free: (877) 340-1700

1000LED - com