



MODEL # PROJECT: NOTES: DATE: PREPARED BY:

LED SHOEBOX LIGHT

PRODUCT FEATURES:

- Optical design, greatly improved the light utilization and evenness
- High efficiency LED Driver, voltage AC100-277/200-480V;
- Cast Aluminum design, better cooling, light quality, LED Tj < 85 °C.
- Photocell Control & Motion Sensor (Optional)

Additional Information:

Power: 200W

Input: AC 100-277V

o CCT: 5000K

o Output: 27508 LM

o Light Source: LUMILEDS

Driver: SOSEN POWER











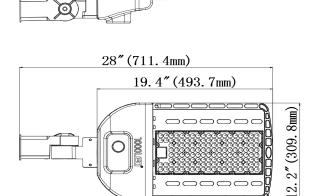


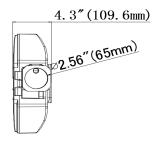


PRODUCT APPLICATIONS:

The 1000LED SH0EBOX LED Lighting Series can be widely used for Parking Lots, Pedestrian Walkways, Roadways,

Tennis Courts, Basketball Courts, Stadiums, Arenas, Schools, Residential Areas and many other applications





Structure Features:

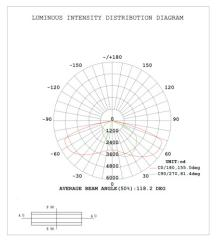
- Shell Materials: Aluminum & PC
- o Finish: Dark Bronze/White
- Net Weight: 4.7KG (10.4 LBS)
- Product Size: 493mm*309mm*109mm
- o Carton Size: 595mm*385mm*190mm

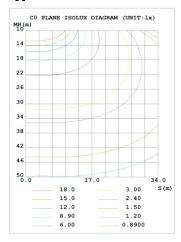



TECHNICAL PARAMETERS:

Туре	1L-20WSB27-XXK-D-TN					
Power	200W	Lighting Angle	Type II, Type III, Type IV, Type V			
Input Voltage	AC100-277V AC200-480V	LED Brightness Decay	<5%/6000 hrs			
PF	>0.95	Working Life	>50000 hrs			
Driver Efficiency	>90%	Working Temperature	-30 - +45℃			
Luminous Flux	27508 Lm	Storage Temperature	-40 -+80℃			
Color Temperature	4000K/5000K	Protection Level	Wet Location/IP65			
CRI	Ra>70	Cable	Input Connect (0.5m)			

IRRADIATION AREA: Photometry & Type V







ORDERING EXAMPLE: 1L-20WSB27-XXK-D-TN

1L	SB	20W	27	ххк	TN	М	P
Company	Product	Power	Voltage	ColorTemp	IES	Control	Control
1000LED	SB Shoebox Light	10W(100W) 15W(150W) 20W(200W) 30W(300W)	27 AC100-277V 48 AC200-480V	40K (4000K) 50K (5000K) ± 500K	T2 (Type II) T3 (Type III) T4 (Type IV) T5 (Type V)	M Motion Sensor	P 120-277V Photocell 10V Dimming 1-10V P 120-277V



EPA OF AREA LIGHT

ltem	-						
	1	2 @90°	2 @120°	2@180°	3 @90°	3 @120°	4 @90°
100W	0.3413	0.5929	0.7983	0.6826	1.0239	1.0499	1.0239
150W	0.423	0.735	0.873	0.846	1.158	1.185	1.158
200W	0.4759	0.7889	1.0581	0.9518	1.2648	1.3711	1.2648
300W	0.4959	0.7992	1.4759	1.0759	1.4759	1.6759	1.5759

MOUNTING OPTIONS



Arm Mount 4p and 5p Square and Round poles) Standard versatile mounting arm is simple to install and can be used with existing poles for retro t installations.

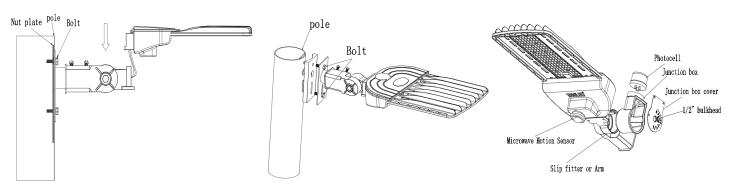


Slipfitter Mount An optional cast aluminum mast arm adapter secures fixture head to nominal 2"(2-3/8"0.D. pipe size) horizontal steel tenon arm.



Wall Mount Wall Mount is easy to install for direct wall mounting with 1/2' conduit wiring mounting

MOUNTING DIMENSIONS



PHOTOMETRICS

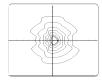
Type 2:

Type 2 optics produce a symmetrical pattern that evenly shines light on both sides of the lamp. In a back-to-back configuration, it creates a rectangular pattern.



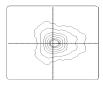
Type 3:

Type 3 optics produce an asymmetrical pattern that directs the majority of the light forward and equally on both sides of the luminaire. In a back-to-back configuration, it creates a rectangular pattern



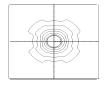
Tyne 4

Type 4 is suitable for applications where light is primarily required forward with minimal backlight. Typical installations include perimeter poles.



Type 5:

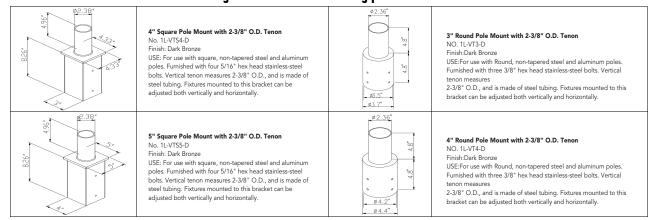
Type 5 optics produce a symmetrical square distribution pattern that distributes light equally on all sides of the luminaire. Type 5 luminaires is universal for most area lighting applications





POLE BRACKET

• For mounting one fixture on an existing pole

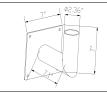


WALL BRACKET

• Attaches to any flat surface

Provides wiring access

MID-POLE TENON BRACKET



90° Wall Mount Bracket with 2-3/8" O.D. Tenon NO. 11-ADP2.5-90-D

Finish: Dark Bronze USE: The 90° wall mount bracket with 2-3/8" tenon attaches

an MESTER floodlight to almost any surface: wall, roof, or wood pole. Provides wiring access and abuilt-in 2-3/8" O.D. tenon to mount a fixture with our adjustable slipfitter. Suggested 3/8" diameter bolts for mounting. Mounting holes are spaced 3-1/4" apart.

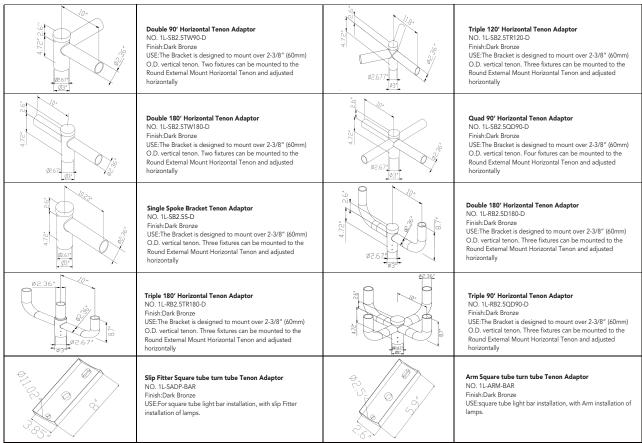


2-3/8" OD Horizontal Tenon Mid-Pole Bracket

Finish:Dark Bronze

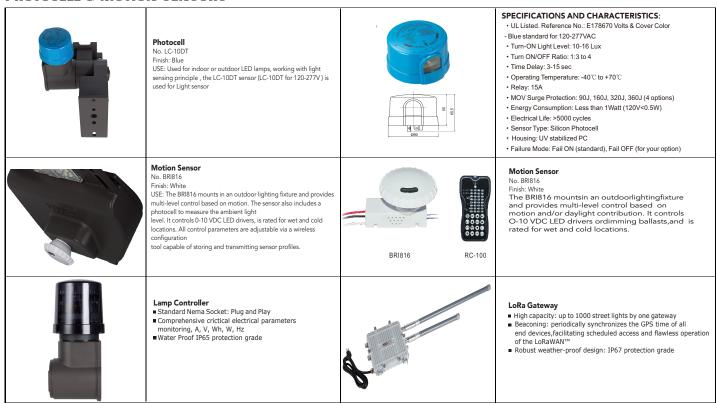
USE:2-3/8" OD Horizontal Tenon Mid-Pole Bracket is designed to mount light fixture that is equipped with a adjustable slipfitter onto a 2-3/8" OD horizontal tenon

ROUND EXTERNAL MOUNT HORIZONTAL TENON · To mount 2/3/4 fixtures on an existing pole



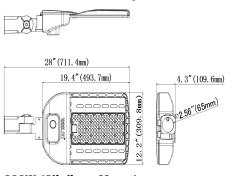


PHOTOCELL & MOTION SENSORS



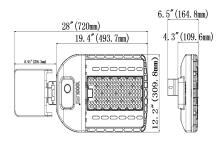
PRODUCT DIMENSIONS (unit: inch/mm)

100W/150W/200W (Slipfitter Mount) 100W/150W/200W (Arm Mount)

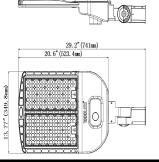


28" (712mm) 19. 4" (493. 7mm) 4. 3" (109. 6mm)

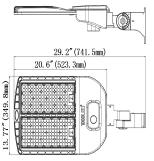
100W/150W/200W (Wall Mount)



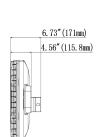
300W (Slipfitter Mount)







300W (Arm Mount)



300W (Wall Mount)

